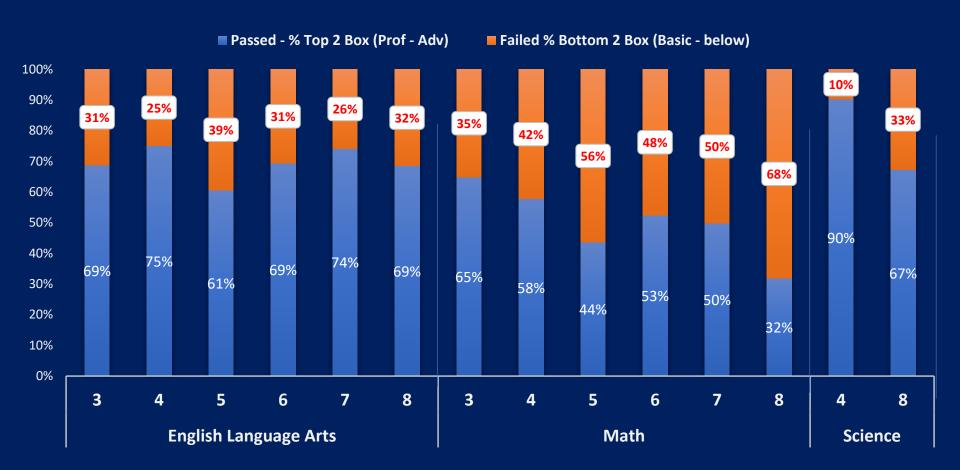
Nazareth Area School District Report Card Historical Std Test Scores

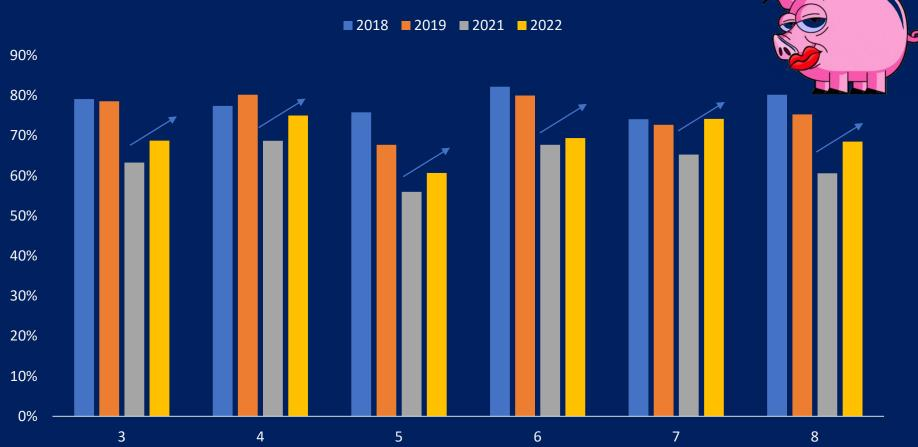
Nazareth Area School District 2022 PSSA Summary



- 6.8 out of 10 Nazareth 8th graders failed to demonstrate proficiency in the 21/22 PSSA.
- 56% of 5th graders, 50% of 7th graders and 48% of 6th graders are in the SAME BOAT!
- Almost 4 out of 10 Nazareth Area 5th graders failed the ELA PSSA.
- 32% of Nazareth Area 8th graders failed ELA likely an overlap of 8th graders failing BOTH!
- We are awaiting the 22/23 results but have seen initial reports, they declined even further!

Nazareth Area School District **ELA** 2022 PSSA Summary

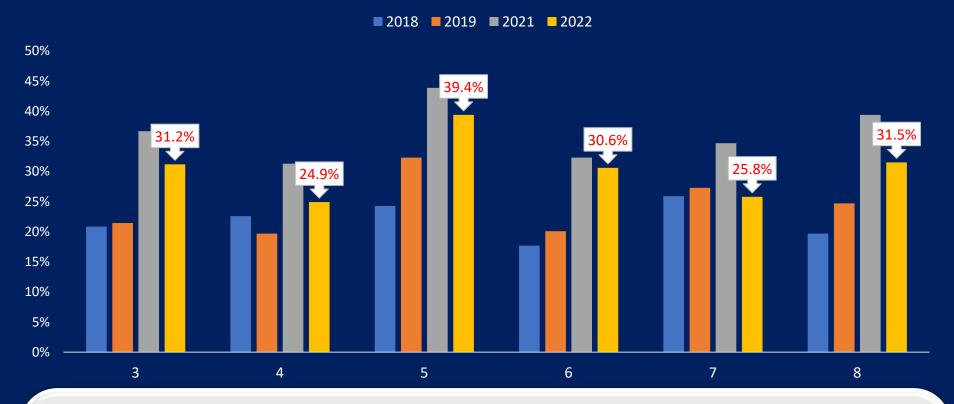




- "Post pandemic, we are seeing increases across all levels for ELA PSSA test scores!
- While the percentage of those passing did increase:
 - Standards continue to decline (PSSA historical cut scores pending)
 - We continue to avoid the elephant in the room that is NOT presented to the board/public;
 - We have an OVERWHELMING number of students who are FAILING to demonstrate proficiency

Nazareth Area School District – ELA 2022

Failed to mention...Students Basic and Below



- We have an OVERWHELMING number of students who are FAILING to demonstrate proficiency in ELA / PSSA
 - 31.2% of 3rd graders
 - 24.9% of 4th graders
 - 39.4% of 5th graders
 - 30.6% of 6th graders
 - 25.8% of 7th graders
 - 31.5% of 8th graders

.....failed to demonstrate ELA proficiency based on PSSA Standards

Nazareth Area School District Math 2022 PSSA Summary

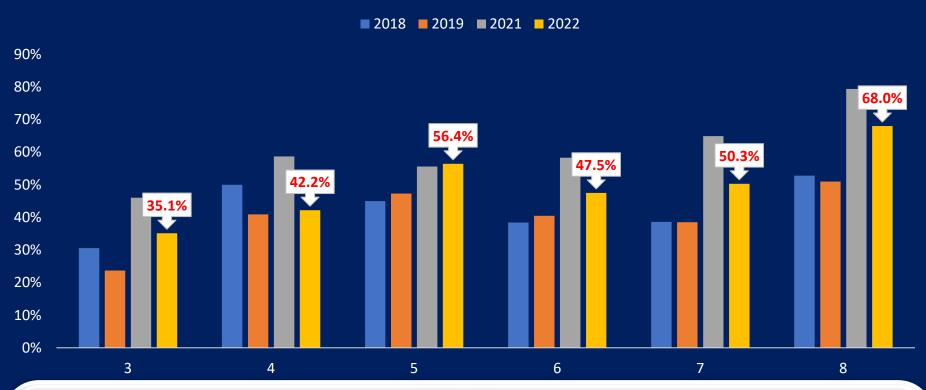
What the Administration Shares....



- "Post pandemic, we are seeing increases across all grades except 5th for Math PSSA's
- While the percentage of those passing did increase:
 - Standards continue to decline We continue to avoid the elephant in the room that is NOT presented to the board/public; which is, we have an OVERWHELMING number of students who are FAILING to demonstrate proficiency in these critical subjects.

Nazareth Area School District – Math 2022

Failed to mention...Students Basic and Below



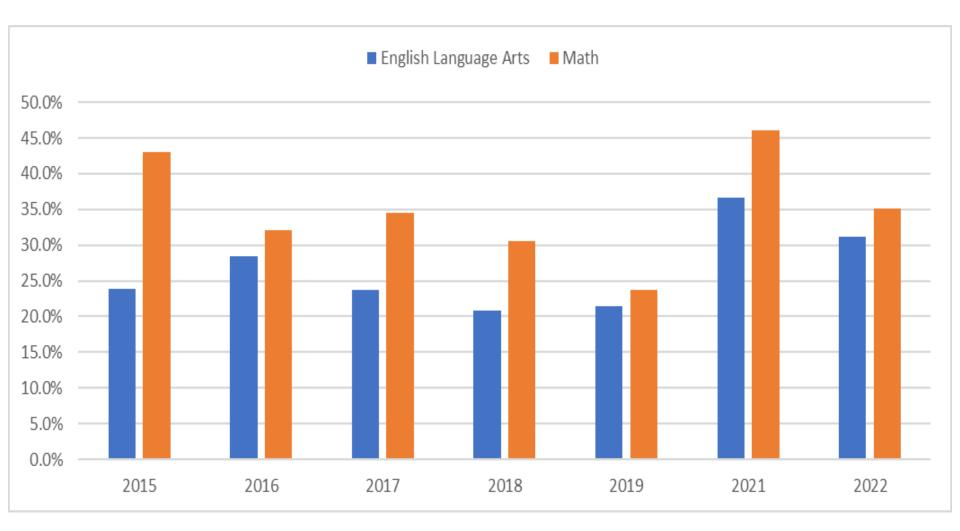
We have an OVERWHELMING number of students who are FAILING to demonstrate proficiency in ELA / PSSA

- 35.1% of 3rd graders
- 42.2% of 4th graders
- 56.4% of 5th graders
- 47.5% of 6th graders
- 50.3% of 7th graders
- 68% of 8th graders

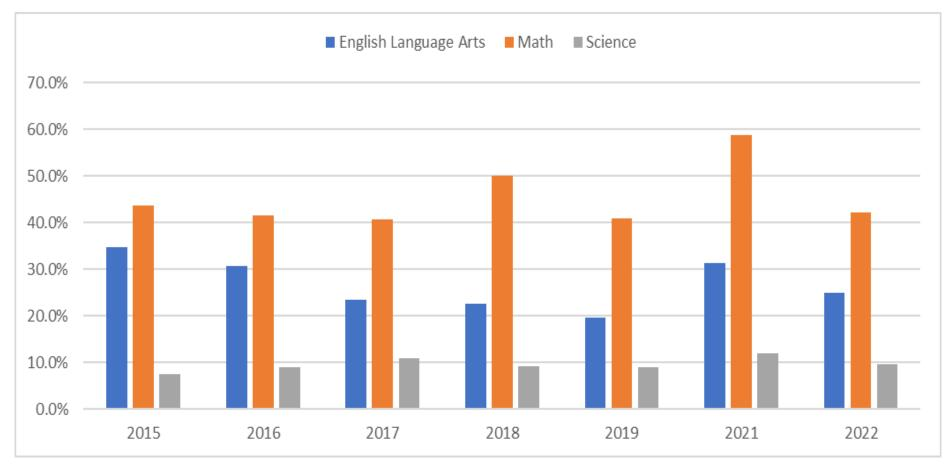
....failed to demonstrate Math proficiency based on PSSA Standards

Nazareth Area School District PSSA Students Basic and Below By Grade

Nazareth Area School District – 3rd Grade PSSA Students Basic and Below

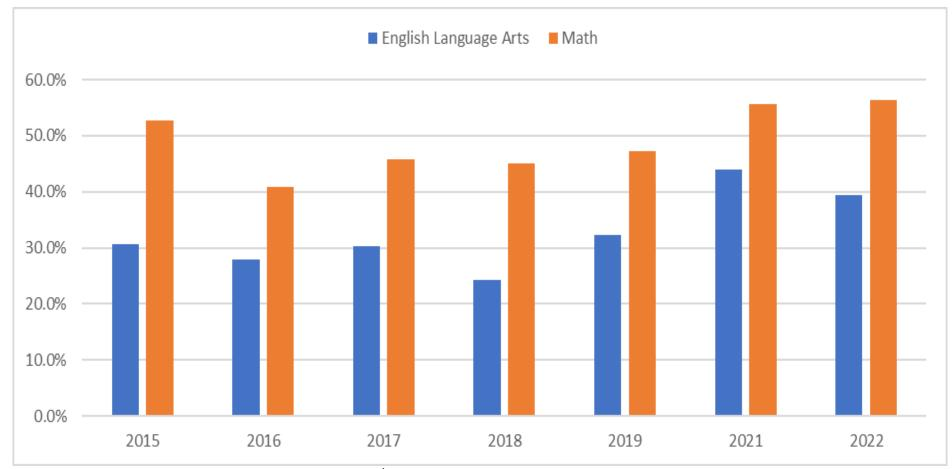


Nazareth Area School District – 4th Grade PSSA Students Basic and Below



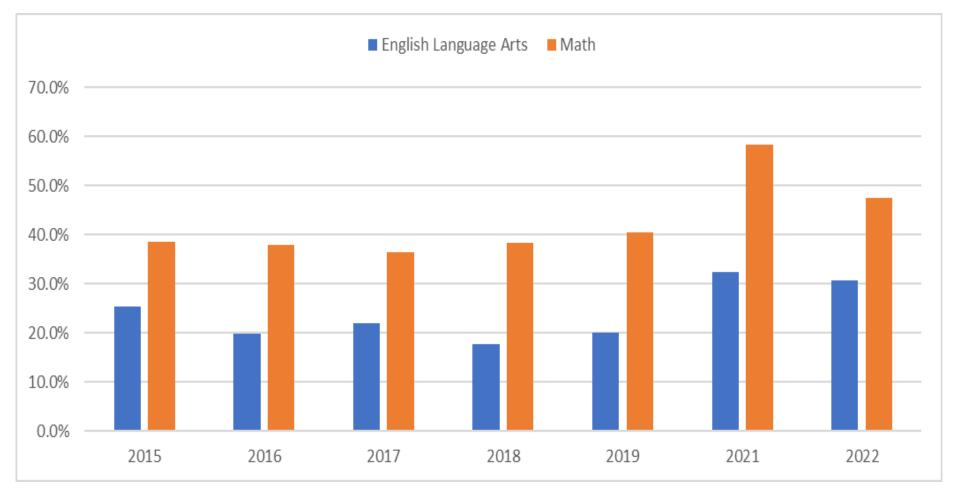
- Science PSSA results/standards have maintained across the years, while math and ELA continue to have higher failure rates
- Math failures consistently were at the 40% mark well before Covid.
- ELA made steady improvements over the year, assisted by improved performance and declining cut score ranges.

Nazareth Area School District – 5th Grade PSSA Students Basic and Below

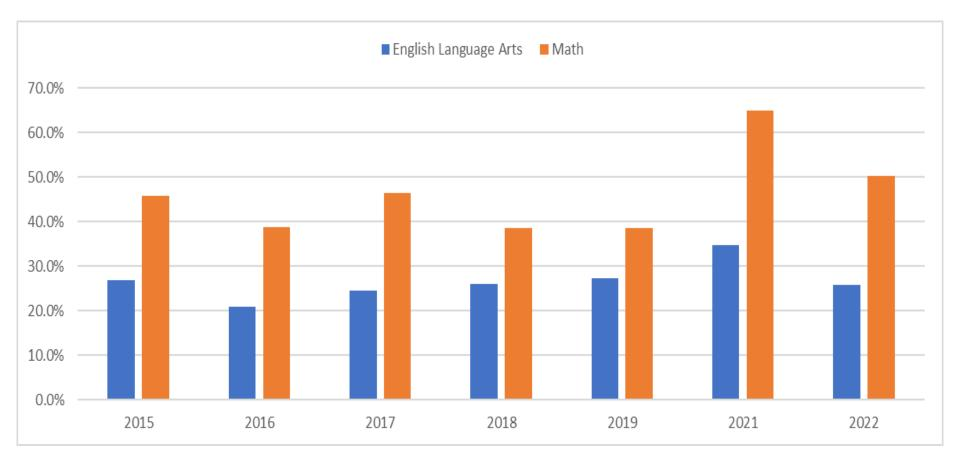


- Pre covid, 30% of Nazareth area 5th grades were failing ELA PSSA POST Covid, the failure rate is closer to 40%
- Math failure rates pre covid ranged from 40-50% and peaked poste covid at a current high of 56% failure rate.

Nazareth Area School District – 6th Grade PSSA Students Basic and Below

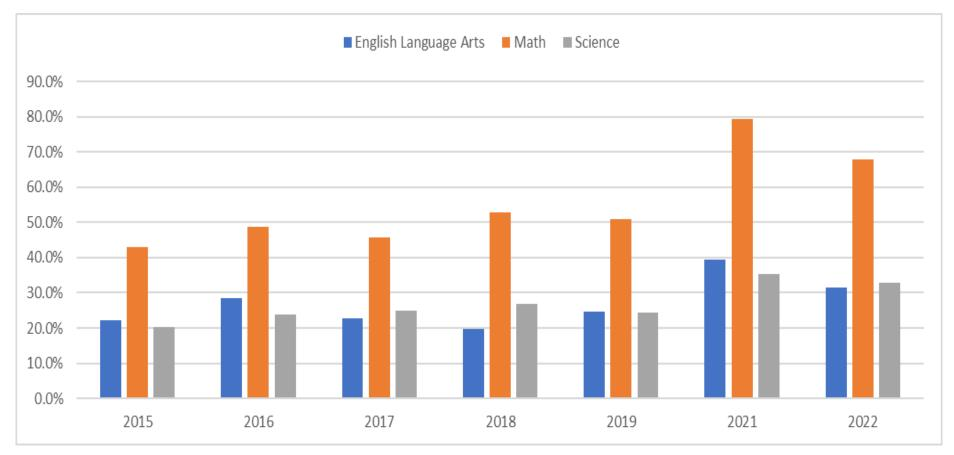


Nazareth Area School District – 7th Grade PSSA Students Basic and Below



- Pre covid, almost 40% of 7th graders were not proficient in math! Starts to make those 8th grade failure rates have some context!
- ELA has trended better comparatively, averaging an estimated ¼ failure rate which should not be acceptable by Nazareth's standards!

Nazareth Area School District – 8th Grade PSSA Students Basic and Below



- Pre covid, 50% of 8th grade students were not proficient in math.
- Arguably, Science and ELA have trended much better, however, 2015 (furthest out recorded test period) had the smallest % of students failing across all test subjects